9MFY24

\$21 bn

ACPL DIGEST (Mar-24)

Remittances

9MFY23

\$20.8 bn

In April, the KSE-100 index closed on a positive note, reaching its all-time
high with a 6.1% gain. The main focus for investors during this month was
the Monetary Policy Committee (MPC) decision on the policy rate at the
month-end and positive developments from the IMF as well as declining
inflation expectations. The fertilizer sector emerged as one of the best-
performing sectors during this period. Additionally, the market reacted
positively to the visit of the Saudi delegation (including the Saudi Foreign
Minister) and the finalization of the US\$3.0bn IMF Stand-by Arrangement.
These events, coupled with further assurances of macro-stability under
the anticipated larger Extended Fund Facility (EFF), contributed to the
overall upward trajectory of the index. Finally, the country recorded its
largest current account surplus in nine years, totaling US\$619mn for
Mar'24, bringing the nine-month deficit down to US\$508mn (down
88%YoY).

Change

▲ 0.96%

Exports

9MFY23

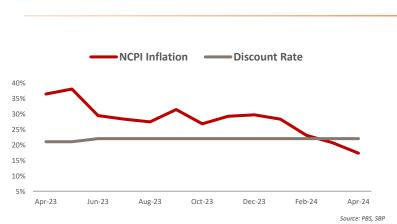
\$21.08 bn

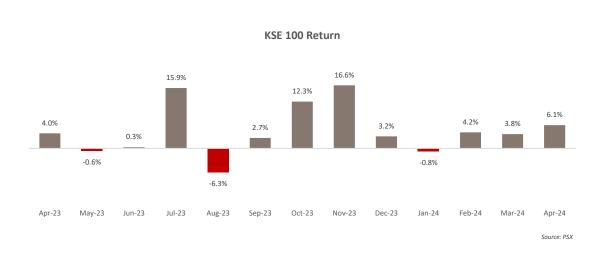
Change

▲ 8.7%

9MFY24

\$22.91 bn





Change

▼ -8.0%

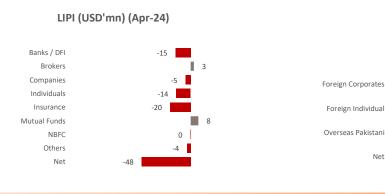
Imports

9MFY23

\$43.39 bn

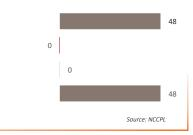
9MFY24

\$39.94 bn



FIPI (USD'mn) (Apr-24)

Net





9MFY23

-\$21.5 bn

Current Account

9MFY24

-\$17.4 bn

ACPL DIGEST (Mar-24)



Overall, the index's highs and lows stayed between 72,743 and 66,796 points, with the average traded volume for the bourse during the month standing at 244mn shares, marking an increase of 49%MoM compared to ADTV of 164mn shares during Mar'24. Going forward, we expect positive development in the macroeconomic scenario as SBP appears to be adopting a more balanced approach, keeping real rates as high as 5% as of April'24, to drive down and anchor inflation expectations to historical averages. In the upcoming month of June, the government is set to present the budget, which includes increased taxation on the real estate sector and solar panels. Meanwhile, the government is working on structural reforms as part of a new bailout package with the IMF, aimed at bringing stability to the macroeconomic environment. We expect a decrease in inflation in the coming months, potentially leading to a reduction of 100-200 basis points in interest rates at year-end. In the short term, there may be fluctuations and market volatility, but in the long run, the market is expected to follow a positive momentum.

Our recommended stocks include DGKC, NCL, PTC, SAZEW, ISL, MUGHAL and BERG

											(115D)	ın) (Apr-24)
		Cement	Banks	Fertilizer	Food	E&P	ОМС	Power	Tech	Textile	Others	Gross
	Banks / DFI	-1.48	-1.74	-4.57	-0.04	-1.42	1.53	-2.17	0.14	-0.43	-4.92	-15.09
	Broker Proprietary Trading	-0.08	3.26	0.60	1.36	1.24	0.80	-0.89	-1.09	-0.02	-2.07	3.11
	Companies	0.39	-1.68	-0.02	-0.87	0.80	0.29	0.72	-0.02	-0.23	-4.43	-5.06
LIPI Portfolio	Individuals	0.58	3.40	2.73	-0.04	-1.29	-3.19	2.19	-0.04	0.34	-18.91	-14.23
	Insurance Companies	-2.55	-12.63	-0.64	0.16	-2.25	0.40	-0.40	0.44	0.79	-3.19	-19.86
	Mutual Funds	3.04	1.09	0.36	0.03	0.61	1.28	1.22	0.80	-0.15	-0.91	7.39
	NBFC	-0.12	-0.03	0.01	-0.01	-0.09	0.00	-0.05	0.00	-0.01	-0.06	-0.35
	Other Organization	-0.15	0.10	-2.08	-0.01	-0.52	-0.13	-0.25	-0.21	0.01	-0.92	-4.16
	LIPI Total	-0.38	-8.22	-3.61	0.59	-2.90	0.98	0.38	0.03	0.29	-35.42	-48.26

		Cement	Banks	Fertilizer	Food	E&P	ОМС	Power	Tech	Textile	Others	Gross
FIPI Portfolio	Foreign Corporates	0.96	6.52	2.77	-0.09	3.56	-0.27	-1.14	0.22	-0.14	35.86	48.26
	Foreign Individual	0.00	-0.03	-0.01	0.02	0.00	0.00	0.00	-0.03	0.00	-0.02	-0.07
	Overseas Pakistani	-0.58	1.72	0.85	-0.52	-0.65	-0.71	0.76	-0.22	-0.16	-0.42	0.06
	Total	0.38	8.22	3.61	-0.59	2.90	-0.98	0.96	-0.03	-0.29	35.42	48.26

Source: NCCPL

COMMODITIES OVERVIEW

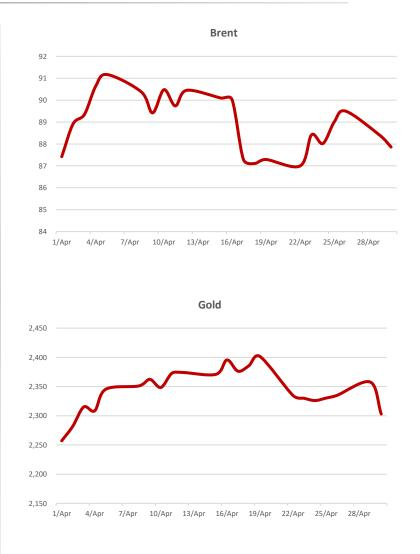


Crude Oil

April 2024 saw Brent crude oil prices trade in a relatively narrow band, contrasting sharply with the explosive rise of gold. While definitive data is limited, estimates suggest a slight decline of around 0.55% compared to March. This muted performance could be attributed to a confluence of factors. Easing tensions in the Middle East, a potential source of supply disruptions earlier in the year, might have contributed to a sense of stability in the market. The influence of OPEC+ production cuts also warrants consideration, but their exact impact on April's pricing remains unclear. Despite the lack of significant price swings, some analysts suggest this period of relative stability could be a precursor to future volatility. The ever-evolving geopolitical landscape and evershifting supply-demand dynamics within the oil industry continue to be major uncertainties that could influence Brent crude oil prices in the coming months.

Gold

In April 2024, gold prices surged initially, but later consolidated after reaching a peak above \$2,240. Despite this, technical indicators remained positive, suggesting further upward potential with targets around \$2,500. The rise was fueled by global economic uncertainties, strategic investor behavior, and potential interest rate cuts by the Federal Reserve. Favorable conditions for precious metals, geopolitical tensions, and demand for safe-haven assets also contributed. April's strong performance emphasized gold's importance in investment portfolios. Analysts are cautiously optimistic about continued growth.



DISCLAIMER

This report has been prepared by Abbasi & Company (Private) Limited and is provided for information purposes only. Under no circumstances, this is to be used or considered as an offer to sell or solicitation of any offer to buy. While reasonable care has been taken to ensure that the information contained therein is not untrue or misleading at the time of publication, we make no representation as to its accuracy or completeness and it should not be relied upon as such. From time to time, Abbasi & Company (Private) Limited and or any of its officers or directors may, as permitted by applicable laws, have a position, or otherwise be interested in any transaction, in any securities directly or indirectly subject of this report. This report is provided only for the information of the information of the investment in capital markets are subject to market risk and Abbasi & Company (Private) Limited as a firm may hascover for any direct or rely upon their own judgment and accumen before making any investment. The views expressed in this report are those of Abbasi & Company (Private) Limited as a firm may have business relationships, including investment--banking relationships, with the companies referred to in this report. Abbasi & Company (Private) Limited oses not ace as a market maker in the securities of the subject company at the time of issuance of this report. Abbasi & Company (Private) Limited or any officers, directors, associates or close relatives are not currently serving or have served in the past three years as a director or officer of the subject company. Abbasi & Company (Private) Limited are or any officers, directors, associates or close relatives for any officers, directors, associates or close relatives for any officers, directors, associates or close relatives are not currently serving or have served in the past three years as a director or officer of the subject company. Abbasi & Company (Private) Limited are or any officers, directors, associates or close relatives are not currently serving or h

VALIDITY OF THE PUBLICATION OR REPORT

The information may be subject to change without notice, its accuracy is not guaranteed, it may be incomplete or condensed and it may not contain all material information concerning the company, jurisdiction or financial instruments referred to in this report. The valuations, opinions, estimates, forecasts, ratings or risk assessments herein constitutes a judgment as of the date of this report and were based upon several estimates and assumptions and are inherently subject to significant uncertainties and contingencies. It can be expected that one or more of the estimates on which the valuations, opinions, estimates, forecasts, ratings or risk assessments were based will not materialize or will vary significantly from actual results. Therefore, the inclusion of the valuations, opinions, estimates, forecasts, ratings or risk assessments described herein is not to be relied upon as a representation and/or warranty by Abbasi & Company (Private) Limited and/or its other associated and affiliated companies, that:

- I. Such valuations, opinions, estimates, forecasts, ratings or risk assessments or their underlying assumptions will be achieved, and
- II. There is any assurance that future results or events will be consistent with any such valuations, opinions, estimates, forecasts, ratings or risk assessments stated therein

DEFINITION OF TERMS

ТР	Target Price	DDM	Dividend Discount Model	FCF	Free Cash Flows
FCFE	Free Cash Flows to Equity	FCFF	Free Cash Flows to Firm	DCF	Discounted Cash Flows
PE	Price to Earnings Ratio	PB	Price to Book Ratio	BVPS	Book Value Per Share
EPS	Earnings Per Share	DPS	Dividend Per Share	ROE	Return of Equity
ROA	Return on Assets	SOTP	Sum of the Parts	JPB	Justified Price to Book

Ratings are updated to account for any development impacting the economy/sector/company, changes in analysts' assumptions or a combination of these factors.

VALUATION METHODOLOGY

To arrive at our Target Price, Abbasi & Company (Private) Limited uses different valuation methods which include:

- I. Discounted Cash Flow Model
- II. Dividend Discount Model
- III. Relative Valuation Model
- IV. Sum of Parts Valuation

PREPARED BY

Muhammad Fawad Naveed Phone: (+92) 42 38302028 Ext: 117 Email: fawad@abbasiandcompany.com

RESEARCH DEPARTMENT

6 - Shadman, Lahore Phone: (+92) 42 38302028; Ext: 116, 117 Email: research@abbasiandcompany.com web: www.abbasiandcompany.com

HEAD OFFICE

6 - Shadman, Lahore Phone: (+92) 42 38302028 Email: support@abbasiandcompany.com web: www.abbasiandcompany.com